

# CREATING OPPORTUNITY FOR FAMILIES

a two-generation approach

ABOUT THE ANNIE E. CASEY FOUNDATION AND KIDS COUNT The Annie E. Casey Foundation is a private philanthropy that creates a brighter future for the nation's children by developing solutions to strengthen families, build paths to economic opportunity and transform struggling communities into safer and healthier places to live, work and grow.

Annie E. Casey Foundation, is a national and state by state effort to track the status of children in the United States. By providing policymakers and citizens with benchmarks of child well being, KIDS COUNT seeks to enrich local, state and national discussions concerning ways to secure better futures for all children.

At the national level, the initiative develops and distributes reports on key areas of well being, including the annual KIDS COUNT Data Book. The initiative also maintains the KIDS COUNT Data Center (datacenter.kidscount.org), which uses the best available data to measure the educational, social, economic and physical well-being of children. Additionally, the Foundation funds a nationwide network of state level KIDS COUNT projects that provide a more detailed, community by-community picture of the condition of children.

Additional data and information on ordering this report can be found at www.kidscount.org.

## CREATING OPPORTUNITY FOR FAMILIES

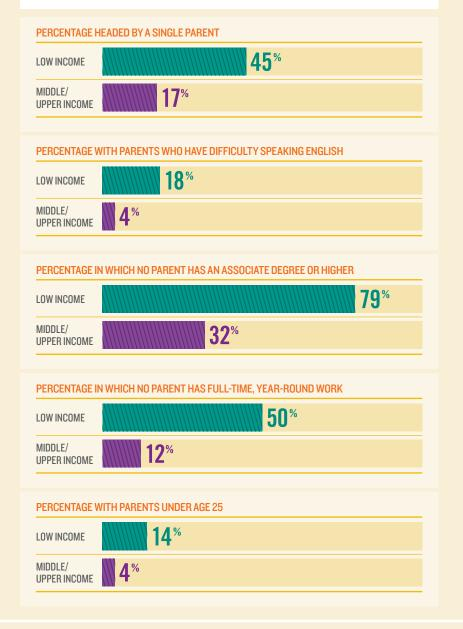
a two-generation approach

For many American families, every day is a juggling act involving work, child care, school and conflicting schedules. But for low-income families, the balls are more likely to fall, and the consequences can be dire when they do. A lack of reliable child care can mean fewer work hours or even a lost job. Weekly or daily shift changes require repeatedly stitching together a patchwork of care. Just getting to work is tough without dependable transportation. And for children in these families, early educational opportunities and extracurricular activities tend to be unaffordable luxuries as parents stretch pennies to keep the lights on.

### FIGURE I

### Low-Income Families Face Greater Barriers for Children in the Early Years

Low-income families with children age 8 and under face extra barriers that can affect the early years of a child's development. Parents in these families are more likely than their higher-income peers to lack higher education and employment, to have difficulty speaking English and to be younger than 25.



SOURCE Population Reference Bureau's analysis of data from the U.S. Census Bureau's 2012 American Community Survey.

NOTES "Low income" refers to families with incomes less than 200 percent of the federal poverty threshold. In 2012, this figure was about \$47,000 for a family of four (two adults and two children). "Middle/upper income" refers to families with incomes greater than or equal to 200 percent of the federal poverty threshold. Unless otherwise noted, "young children" refers to children from birth to age 8.

In short, the 10 million low-income U.S. families with young children¹ face considerable daily obstacles that can threaten the entire family's stability and lead to lifelong difficulties for their kids.

For 25 years, the Annie E. Casey Foundation has documented how America's children are faring to spur action that lifts more kids out of poverty and opens doors to greater opportunities. Despite the efforts of many, however, the cycle of poverty persists. More kids grow up poor today than a quarter century ago — a fact that we cannot solely attribute to the lingering aftereffects of the recession.<sup>2</sup> Yet we cannot give up: The future prospects of our children, our economy and our nation are at stake.

While the Casey Foundation continually seeks to improve child well-being through investments and reliable research to inform good policies for kids, we also have spent the past two decades promoting strategies to increase the financial stability of low-income families. A family-supporting job that provides a steady source of parental income and opportunities for advancement is critical to moving children out of poverty.

Furthermore, a child's success is strongly tied to his or her family's stability and well-being. An asthmatic child living in unsafe housing can become chronically absent from school, unable to focus on learning and, perhaps ultimately, unable to succeed academically. At the same time, poverty can undermine family stability.

#### FIGURE 2

### What It Takes to Raise a Family

Many low-income families are headed by a single parent with no more than a high school diploma whose median monthly earnings cover just over half the basic costs of raising children.

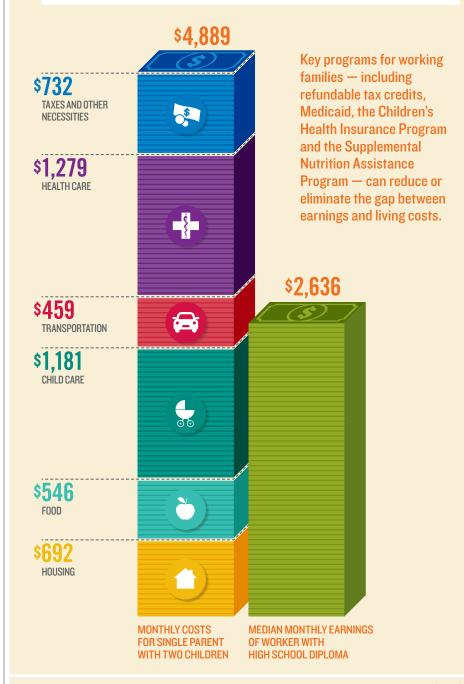
A parent working multiple jobs to make ends meet without paid time off struggles to foster his or her child's healthy growth on meager resources and bandwidth. A child raised in poverty is more likely to become an adult living in poverty — less likely to graduate from high school or remain consistently employed.<sup>3</sup> Forty-two percent of children born to parents at the bottom of the income ladder stay there.<sup>4</sup>

Recognizing this connection between child and family well-being and future success, we and others in the public, non-profit and private sectors are exploring ways to address the needs of families as a whole.<sup>5</sup> This two-generation approach aims to create opportunities for families by simultaneously equipping parents and kids with the tools they need to thrive while removing the obstacles in their way.

### CHALLENGES FACING AMERICA'S LOW-INCOME FAMILIES

Today's low-income parents contend with a complex web of challenges — at work, in their child's care and education and at home — that exacerbate the inherent difficulties of raising a family.

Inflexible, unpredictable jobs that do not pay enough to support a family. The changes in our economy during the past few decades have compounded the strain of supporting a family. Gone are the manufacturing jobs that offered a reliable, decent income, plus benefits and a path to a career. The



SOURCES The Annie E. Casey Foundation's analysis of Economic Policy Institute, Family Budget Calculator, Topeka, Kansas (median). Retrieved from www.epi.org/resources/budget. And, Bureau of Labor Statistics, Economic News Release, Nov. I, 2013. Retrieved from www.bls.gov/news.release/archives/wkyeng\_II0I20I3.htm





Low-income parents with young children are nearly three times more likely to report having poor or fair mental health than higher-income parents.

majority of today's well-paying jobs call for some level of higher education. Now two incomes are required to maintain the same standard of living one manufacturing worker provided for a family years ago, which also means paying more for child care and transportation.

In nearly 80 percent of low-income families with children age 8 or younger, parents have no postsecondary degree, drastically limiting their job prospects.8 Their jobs often do not allow for time off to care for a sick child. Their schedules can be so unpredictable — fluctuating weekly, even daily — that they constantly must rework tenuous child care arrangements.9 Indeed, children age 5 or younger in low-income families are more likely than their peers in higher-income families to have parents who identify child care problems as the impetus for changing, quitting or simply not taking a job. 10 Varying schedules and rising tuition costs also create obstacles to pursuing higher education that could help parents compete for better-paying jobs.11

### Lack of access to high-quality,<sup>12</sup> flexible and reliable early child care and education.

Working parents regularly struggle to find the safest, most convenient and enriching child care, preschool or babysitter. Choices for low-income families are automatically limited by cost and erratic job schedules, as few child care centers accommodate last-minute changes or evening and weekend hours. Many parents rely on family, friends or neighbors to watch their kids.<sup>13</sup> Although some do find safe and stable care, the affordable, flexible options in low-income communities often fall below standards of quality, to the detriment of their children's development. Children age 5 or younger in low-income families are more likely to have parents who report concerns about their child's learning, development or behavior than their peers in higher-income families.<sup>14</sup>

The ramifications are stark when children start elementary school. Less than half of kids from low-income families are ready for kindergarten, compared with 75 percent of those from moderate-or high-income families. <sup>15</sup> In later years, they continue to lag behind their peers academically and developmentally. <sup>16</sup>

Stress at home, for parents and kids. Parents play a central role in their children's lives and development, setting an example and providing emotional support, as well as fulfilling their basic needs. This is a tall order for anyone, and low-income parents must do so while constantly trying to make ends meet. If child care arrangements, public transportation, housing or steady income fall through, other elements can easily follow, throwing the family into a tailspin.

The strain is even greater for single parents, who shoulder all of the responsibility alone. Nearly half of low-income families with young children are single-parent households.<sup>17</sup>

#### TABLE I

### Financial Stability of Low-Income Families With Young Children by State: 2012

Nearly half — 45 percent — of American families with children age 8 and under are low income, and many do not have the essential tools to achieve financial stability. Additionally, in half of these families, no parent has full-time, year-round employment. This lack of parental employment varied among states. Alaska, at 64 percent, had the highest rate, while North Dakota had the lowest, at 30 percent. In nearly 80 percent of these families, parents do not have the higher education required for well-paying jobs.

	Population of Low-Income Families With Children Age 8 and Under	Percentage in Which No Parent Has Full-Time, Year-Round Employment	Percentage in Which No Parent Has an Associate Degree or Higher
Location	Number	Percent	Percent
United States	9,976,000	50	79
Alabama	172,000	52	82
Alaska	19,000	64	82
Arizona	236,000	48	80
Arkansas	119,000	44	81
California	1,277,000	51	83
Colorado	154,000	46	72
Connecticut	80,000	60	80
Delaware	24,000	46	72
District of Columbia	13,000	58	80
Florida	588,000	49	75
Georgia	383,000	49	80
Hawaii	33,000	49	73
Idaho	64,000	41	73
Illinois	378,000	48	79
Indiana	228,000	49	77
lowa	85,000	45	75
Kansas	95,000	37	77
Kentucky	162,000	52	84
Louisiana	171,000	52	85
Maine	40,000	54	78
Maryland	128,000	54	79
Massachusetts	139,000	60	76
Michigan	306,000	56	79
Minnesota	129,000	53	76
Mississippi	137,000	55	78

	Population of Low-Income Families With Children Age 8 and Under	Percentage in Which No Parent Has Full-Time, Year-Round Employment	Percentage in Which No Parent Has an Associate Degree or Higher
Location	Number	Percent	Percent
Missouri	195,000	49	79
Montana	29,000	44	67
Nebraska	58,000	33	69
Nevada	100,000	47	85
New Hampshire	26,000	52	74
New Jersey	203,000	51	79
New Mexico	83,000	47	77
New York	559,000	53	76
North Carolina	358,000	50	79
North Dakota	16,000	30	59
Ohio	366,000	53	77
Oklahoma	149,000	42	80
Oregon	126,000	50	78
Pennsylvania	324,000	54	77
Rhode Island	25,000	60	86
South Carolina	174,000	54	80
South Dakota	23,000	43	76
Tennessee	226,000	48	82
Texas	1,035,000	43	85
Utah	103,000	37	62
Vermont	16,000	45	74
Virginia	208,000	48	77
Washington	196,000	54	75
West Virginia	56,000	56	80
Wisconsin	147,000	46	77
Wyoming	16,000	37	65
Puerto Rico	185,000	57	63

 ${\color{red} \textbf{SOURCE}} \ \ \textbf{Population Reference Bureau's analysis of data from the U.S. Census Bureau's 2012 American Community Survey. \\$ 

### Early Development and Child Care Concerns of Low-Income Families: 2011/2012

Children age 5 and under in low-income families are more likely to have parents who report concerns about their child's learning, development or behavior. They also are more likely to have parents who say child care problems led to changing, quitting or simply not taking a job.

	Population of Children Age 5 and Under in Low-Income Families	Percentage at Risk for Developmental Delays	Percentage Whose Parents Report That Child Care Issues Affected Their Employment
Location	Number	Percent	Percent
United States	11,606,000	31	17
Alabama	202,000	30	15
Alaska	26,000	24	17
Arizona	294,000	31	24
Arkansas	134,000	31	18
California	1,475,000	33	16
Colorado	169,000	31	17
Connecticut	80,000	33	24
Delaware	29,000	28	19
District of Columbia	19,000	36	23
Florida	707,000	29	23
Georgia	450,000	30	16
Hawaii	40,000	32	18
Idaho	77,000	23	11
Illinois	433,000	39	16
Indiana	261,000	31	21
Iowa	96,000	32	14
Kansas	117,000	37	14
Kentucky	175,000	29	18
Louisiana	202,000	40	16
Maine	40,000	25	18
Maryland	153,000	24	N.A.
Massachusetts	143,000	37	26
Michigan	346,000	25	13
Minnesota	155,000	25	19
Mississippi	156,000	38	15

	Population of Children Age 5 and Under in Low-Income Families	Percentage at Risk for Developmental Delays	Percentage Whose Parents Report That Child Care Issues Affected Their Employment
Location	Number	Percent	Percent
Missouri	225,000	25	18
Montana	37,000	25	19
Nebraska	70,000	22	11
Nevada	123,000	28	13
New Hampshire	28,000	27	16
New Jersey	226,000	28	17
New Mexico	103,000	26	17
New York	629,000	42	18
North Carolina	409,000	29	18
North Dakota	18,000	23	19
Ohio	425,000	21	17
Oklahoma	168,000	31	12
Oregon	145,000	24	10
Pennsylvania	374,000	28	16
Rhode Island	28,000	27	14
South Carolina	197,000	31	15
South Dakota	34,000	26	15
Tennessee	263,000	21	20
Texas	1,247,000	35	14
Utah	142,000	22	9
Vermont	16,000	30	14
Virginia	231,000	31	18
Washington	227,000	32	20
West Virginia	66,000	24	16
Wisconsin	180,000	29	16
Wyoming	19,000	27	16

SOURCES Child Trends' analyses of data from the 2011/2012 National Survey of Children's Health and from the U.S. Census Bureau's 2012 American Community Survey.

N.A. Data not available.

NOTE Children were classified as at risk for developmental delays if parents answered that they had concerns regarding any developmental areas that are considered predictive of delay at a given age.







7

Families of color or those with duallanguage learners or children with disabilities also face significant challenges. Furthermore, low-income families tend to live in neighborhoods with high crime, poor-quality housing and low-performing schools, as well as a dearth of child care or enriching after-school activities for kids.<sup>18</sup> These factors make creating a safe, nurturing home environment even more difficult.

In trying to keep all of the pieces together, low-income families experience more daily stress than their higher-income counterparts. That stress inevitably touches their children.<sup>19</sup> Stress resulting from insufficient income and financial uncertainty can cause depression, anxiety and a greater risk of substance abuse or domestic violence — all of which can compromise good parenting.<sup>20</sup> Some parents lack strong support networks of family or friends to help lighten the load.<sup>21</sup> Low-income parents with young children are nearly three times more likely to report having poor or fair mental health than higher-income parents.<sup>22</sup>

### ANOTHER HURDLE: PROGRAMS AND AGENCIES WORKING IN ISOLATION

While providing critical help to many, some of the federal and state programs designed to help low-income families overcome their daily challenges operate in isolation from one another. These programs, which include child care assistance and job training, among others,

tend to focus on either children or parents — but generally not both.

Moreover, many of these programs were not designed for interagency collaboration. This rigidity filters down to the nonprofit, faith- and community-based organizations working with low-income families. Different funding sources, distinct definitions of success and narrow guidelines impede these organizations' ability to respond to the needs of children and parents in tandem.

Such limitations impact families in several ways. Many parents have no knowledge of the full range of programs that could benefit them and their kids. Even when they do, applying for and accessing different programs can be a full-time job.<sup>23</sup>

The programs themselves put parents' and children's needs at odds. Employment and job-training programs are designed for adults and don't necessarily factor in the child care required so that parents can be at work or in training, or the paid time off needed to care for a sick child or newborn. In addition, colleges often fail to acknowledge the reality of today's students: Nearly 25 percent of U.S. college students are parents — and almost half of them are single — yet child care options are in short supply.<sup>24</sup>

Similarly, early childhood education programs and elementary schools generally do not address parents' financial and educational challenges or the broader family dynamics that affect a child's well-being. A parent who cannot attend a parent-teacher

While providing critical help to many, some of the federal and state programs designed to help low-income families operate in isolation from one another.







To give families more opportunities to succeed, we must bring together programs for children and adults and take an intentional, coordinated approach.

conference or school events may be dismissed as uninterested, rather than being seen as a parent struggling to work enough hours to make it through the month.

When families enrolled in some of these programs see a moderate increase in income, they can find themselves in jeopardy of losing the very benefits essential to helping meet their basic needs while they work toward financial stability.<sup>25</sup> Government programs that provide food and child care assistance, for example, base eligibility on family income. One study found that a mere \$0.50 uptick in hourly pay could result in the loss of a valuable child care subsidy — or a 25 percent drop in annual income.<sup>26</sup> That sudden loss could put families back where they started, potentially threatening their children's health and development.

### AN APPROACH TO STRENGTHENING THE WHOLE FAMILY

To give families more opportunities to succeed, we must bring together programs for children and adults and take an intentional, coordinated approach. In this section, we detail the three key components of this two-generation strategy.

I. Provide parents with multiple pathways to get family-supporting jobs and achieve financial stability. Having more family income, especially during a child's earliest years, can make a lifelong difference.<sup>27</sup> Research suggests that even modest increases in

income can result in improved child outcomes, particularly for young kids. <sup>28</sup> One study found that children whose family income was below the federal poverty level — which today is about \$24,000 for a family of four — completed fewer years of school, worked and earned less as adults, relied more on food assistance and suffered from poorer health than kids whose family income was at least twice that level. But an extra \$3,000 annually for these families during a child's earliest years could translate into an increase of more than 15 percent in what that same child earns as an adult. <sup>29</sup>

We therefore must create opportunities for parents to develop the skills necessary to increase their income and achieve financial stability by providing access to education and training programs that prepare them for today's jobs. Financial coaching can help families design strategies to manage income, plan and save for the future and build their assets — habits that create a crucial cushion to fall back on when the unexpected happens.<sup>30</sup> We also must make sure families can access state and federal programs that boost income, including the Earned Income Tax Credit (EITC) and Supplemental Nutrition Assistance Program (SNAP). Research shows such income supplements can also improve child achievement.31

2. Ensure access to high-quality early childhood education and enriching elementary school experiences. The evidence is clear: A solid

foundation in children's early years sets them up for success in school and beyond, paving the way for higher test scores, fewer behavioral problems, better job opportunities and greater income.<sup>32</sup> High-quality child care and early education that intentionally foster healthy growth and development are essential to that foundation.33 Families need access to schools that provide effective instruction, address absenteeism and develop strong connections with parents. Greater coordination among early learning centers, schools and other programs for kids can further support healthy development from birth through the early elementary years.<sup>34</sup>

3. Equip parents to better support their children socially and emotionally and to advocate for their kids' education. A loving, nurturing parent can make a world of difference in any child's life — and can soften the negative impact of living in poverty. One cannot overestimate the significance of positive parent-child relationships as an anchor in the midst of uncertainty.<sup>35</sup> Such relationships give kids a much better chance of reaching their full potential.<sup>36</sup>

When parents are able to reduce their stress and anxiety, they can better respond to their children's emotional needs and help them weather substantial difficulties.<sup>37</sup> Parents therefore must have opportunities to take care of their own health — emotional, mental and physical. They also need to build connections with other parents, their community and people

### Building Paths to Opportunity for Parents and Children on New York's Lower East Side

Lourdes, a New York mother of two, had been working on her associate degree before her first son was born. But after his premature birth, her education took a backseat to doctor's appointments, specialist home visits and trips to the hospital. Instead, Lourdes focused on providing for her kids; going back to school was not an option.

Yet her job search kept hitting walls. She could not afford the child care she would need for her younger son, nor did she know anyone in her neighborhood to ask for help. Even after enrolling her youngest in the Educational Alliance's Head Start at the school her firstborn attended, she couldn't find a job that worked with their schedules.

Then her Head Start family advocate at the Educational Alliance asked if she would consider returning to school with the help of the non-profit's College Access and Success Program, which helps Early Head Start and Head Start parents realize their own educational goals.

With some guidance from a staff advisor, Lourdes completed the necessary forms for her local community college and went on a campus tour. She also eagerly pursued all of the opportunities the nonprofit had to offer. These included classes on saving, spending and investing; a family book fair; and parenting workshops to deepen her insight into her kids' young minds. Through these activities, Lourdes met fellow parents who shared some of the same struggles.

This year, Lourdes is returning to community college to finish her associate degree in business management, with plans to pursue a bachelor's degree in psychology next. Her long-term goal is to open her own child care center.

"Without [Educational Alliance] and all these workshops I've been to, I don't think I would have gotten as far on my own," she said. "It's not just school based. It really has helped me overall."







### A Focus on Mental Wellness for New Haven Moms

The New Haven Mental Health Outreach for MotherS (MOMS) Partnership in Connecticut meets lowincome mothers where they are - at grocery stores, parks and other places in their neighborhoods. The partnership, a collaboration of agencies throughout New Haven, aims to help mothers overcome what they themselves have identified as major challenges in their lives. At the top of that list are getting necessities such as food and diapers, being socially isolated and dealing with stress.

Guided by the principle that family wellness starts with mothers, MOMS helps these parents reduce their stress. An eight-week stress management class teaches coping strategies. About

90 percent of the mothers who participated in the class this year have seen a decrease in their symptoms of depression, said Megan V. Smith, who directs MOMS.

Community ambassadors, who are mothers themselves, reach out to those who are more isolated and make referrals for assistance.

Among the partnership's plans is to open one-stop centers in neighborhood businesses or organizations to address basic needs, as well as mental health and employment challenges.

By reducing mothers' stress, the MOMS Partnership aims to improve their ability to nurture their children's development and to get — and keep — a job to support their families.

who can support them in their journey and to be actively involved in their children's education from birth.<sup>38</sup> Programs such as the Nurse-Family Partnership® and Parents as Teachers, which include home visits with nurses or other trained staff, can help parents take care of themselves while fostering their children's development, particularly in the earliest years.<sup>39</sup>

Virginia's Comprehensive Health Investment Project (CHIP) offers a practical example of taking a whole-family approach. This successful program which uses the Parents as Teachers curriculum in home visits with new parents — goes beyond the usual focus on maternal and infant health. Along with quarterly visits from a registered nurse, a parent educator works with participants to develop important skills, such as creating routines, managing their families and bolstering their children's health — all of which smooth parents' path to employment. Educators also assist families with achieving self-sufficiency goals, such as getting a driver's license, earning a GED or certification or pursuing higher education. CHIP has seen a nearly 40 percent increase in the number of families with one or both parents working at least part time after a year in the program.<sup>40</sup>

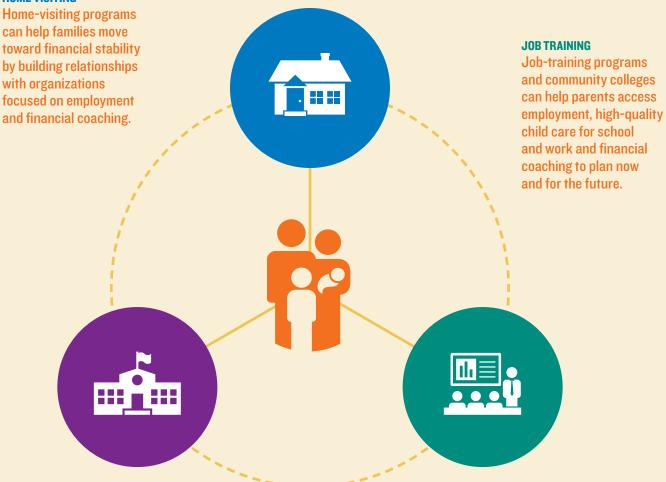
Addressing child and parent challenges simultaneously strengthens families and places them on firmer ground. This gives their children a more solid footing from the start, greatly improving their chances of charting a better course.

#### FIGURE 3

### **Creating Partnerships to Build Two-Generation Approaches**

Schools and early-education, home-visiting and job-training programs are just some of the existing platforms that offer opportunities to factor in the needs of parents and children at the same time.

### **HOME VISITING**



### **SCHOOLS AND EARLY EDUCATION**

An elementary school or early-education program can collaborate with parents to expand their involvement in their child's development and create programs for their own educational advancement.

### RECOMMENDATIONS

## creating paths to opportunity for parents and children

Beyond a moral imperative to reduce family poverty, there are practical reasons for adopting a two-generation approach. The workforce of today and tomorrow must have the skills and education to meet employers' needs and compete in the global economy. Investing in children and their families at key points in a child's development will place the next generation on a steadier path. We simply cannot afford to continue doing business as usual.

A great deal of evidence underscores the importance of increased income, early childhood education and parents' ability to nurture and advocate for their children, but none of these factors alone has been able to break the cycle of poverty in America. Although research is emerging on the effectiveness of approaches that simultaneously account for all three elements, several programs show great promise and provide an opportunity to further test and refine two-generation strategies to help families move out of poverty.

Here, we suggest changes that policy-makers, businesses and community leaders can make to help whole families access the tools and develop the skills they need to thrive. Aside from identifying specific policies to increase income and opportunities for parents to support child development, we intentionally focus on linking systems and programs. These recommendations aim to achieve a greater return on our public-sector investments. While some proposals require new investments, others call for different ways of thinking and acting that can make us more efficient and effective in what we already do.

Three key principles undergird our recommendations. First, any policy discussion on what low-income families need must include their voices. Policymakers should create authentic opportunities to involve these families and recognize parents as experts on their kids and communities. Second, poverty and its host of negative consequences disproportionately affect children of color,41 and any policies aimed at reaching their families must address the obstacles that have impeded their chances to succeed. Communities of color long disconnected from economic opportunity must be a priority. Finally, government cannot accomplish this alone. Businesses, communities and faith-based institutions also should play vital roles.

### **RECOMMENDATION I**

Create policies that equip parents and children with the income, tools and skills they need to succeed — as a family and individually.

- Increasing and making refundable the Child Tax Credit for low-income parents of very young children is a critical step toward easing the burden of poverty. In addition, expanding the EITC for workers without dependents would increase the income of noncustodial parents, enabling them to maintain child support and devote additional resources to their children.
- ► We must strengthen policies that allow parents who have limited education and job skills to earn a family-supporting income. The new Workforce Innovation







and Opportunity Act and the Higher Education Act, as well as other career pathways and apprenticeship efforts, should build bridges to affordable, quality child care and early education and other tools that enable working parents to play their dual roles. Temporary Assistance for Needy Families (TANF) has the same potential. Policies should pay particular attention to the role of fathers in supporting their families and fostering their children's development. Pilot child-support programs, for example, are creating incentives for fathers to access training and increase their work hours while bolstering their parenting skills.

- States and businesses should adopt policies that give parents needed flexibility at work, such as paid time off (family and sick leave). California, New Jersey and Rhode Island have passed paid family leave laws. Businesses also can adopt familyfriendly scheduling policies. For example, Costco — known in the retail industry for its high rate of productivity and low employee turnover — notifies employees of their work schedules in advance to help them balance family commitments.<sup>42</sup>
- Policies and programs should connect families with health care and newly expanded mental health programs now available to adults.
- Programs should recognize parents' strengths and help them take an active role in their child's education and development. They can incorporate ways for parents

to interact with fellow parents and build peer-support systems. Programs also should move beyond traditional parent involvement to offer leadership development and support over time.

### **RECOMMENDATION 2** Put common sense into common practice by structuring public systems to respond to the realities facing today's families.

- ► State and federal governments should use interagency commissions and innovation funds to promote public-private collaboration, align policies and programs and ensure that public-benefit policies help families move toward financial stability, rather than raising unintended obstacles.
- Federal leaders should incentivize child- and adult-focused state agencies to bring their data together to look at the whole family and develop a common set of outcomes, which could streamline their programs and processes. South Carolina, for instance, has long had an integrated data system that pulls participant information across multiple programs to assess effectiveness and inform policy improvements.
- States should adopt a no-wrong-door approach that encourages agencies to connect families with needed programs. Louisiana has embraced this concept, recently using SNAP eligibility data to automatically enroll kids in its Children's Health Insurance Program. State and

Investing in children and their families at key points in a child's development will place the next generation on a steadier path.







To ensure that kids thrive and succeed from birth onward, we must simultaneously address the obstacles facing their parents. federal governments also should use online tools and other innovative methods for accessing benefits to streamline the process of applying and qualifying for programs.

Federal policymakers should take advantage of new legislation and reauthorization periods for policies such as the Higher Education Act (HEA) and programs such as Head Start and TANF to bring together adult- and child-focused programs. The HEA, for example, could expand federal tuition assistance programs to better accommodate part-time students. Head Start could pilot programs that connect parents with education and job training. Another Head Start pilot could have family support staff work with some children and families through the third grade to ensure that parents continue accessing medical and dental care for their kids, transportation and child care, among other necessities.

# RECOMMENDATION 3 Use existing child, adult and neighborhood programs and platforms to build evidence for practical pathways out of poverty for entire families.

► Early childhood and K–12 settings should partner with educational, employment and job-training programs that foster family financial stability. <sup>43</sup> In California, United Way of the Bay Area is working with several community schools to embed programs that link parents with financial coaching, jobreadiness assistance and other tools.

- Policymakers should support further expansion of home-visiting programs. They could offer incentives for these programs to work with employment and training organizations to ensure that parents have what they need to foster their children's healthy development. Goodwill Industries of Central Indiana, for example, has teamed up with the Nurse-Family Partnership to connect parents receiving home visits with educational and job opportunities, as well as other programs geared toward breaking the cycle of family poverty.
- Policymakers should incentivize community colleges and employment and job-training agencies to partner with organizations focused on early childhood, benefit access and child care to design programs that help parents who are trying to further their education juggle work, school and family.
- The U.S. Department of Housing and Urban Development's Family Self-Sufficiency, Moving to Work and other supportive housing programs should connect families with early care and education, as well as tools to build financial stability. Initiatives such as the federal Choice Neighborhoods and Promise Neighborhoods, among others, could focus on creating opportunities for children and parents to succeed together within a community.

One successful model is the Siemer Institute for Family Stability, which helps families at risk of homelessness stabilize their housing and increase their income so that their children can remain in the same

school. Coaches help families with job

training, child care and health care.

→ Policymakers should take advantage of state financing options to pay for new two-generation models. States could use SNAP Employment and Training funding to provide job-training programs tied to specific sectors in local economies, along with quality early care and education, after-school care and transportation.

#### CONCLUSION

For too long, public agencies and programs have focused on either kids or adults, without taking the entire family into account. Although these programs certainly have enabled some low-income families to improve their situations over the past several decades, millions have yet to realize, or even glimpse, the hope of a better future. We can, and must, do better.

To ensure that kids thrive and succeed from birth onward, we must simultaneously address the obstacles facing their parents. The ability of our children to enter and navigate paths to success has implications for all of us. The 17 million young children in low-income families today44 will become tomorrow's parents, employees and leaders. Given opportunities to reach their full potential, they can become greater contributors to our society, building their own strong, stable families and communities and bolstering our economy. Their success translates into ours as a nation, making our future, along with theirs, that much brighter.

#### **ENDNOTES**

- 1. Population Reference Bureau's analysis of the 2012 American Community Survey data from the U.S. Census Bureau. "Low income" refers to families with incomes below 200 percent of the federal poverty threshold, or \$46,566 for a family of four (two adults and two children) in 2012.
- 2. The Annie E. Casey Foundation. (2014, July). 2014 KIDS COUNT data book: State trends in child well-being (25th edition).
  Baltimore, MD: Author.
- 3. Ratcliffe, C., & McKernan, S.-M. (2012, September). Child poverty and its lasting consequence (Low-Income Working Families Paper No. 21). Washington, DC: The Urban Institute. Retrieved August 2014, from www.urban. org/UploadedPDF/412659-Child-Poverty-and-Its-Lasting-Consequence-Paper.pdf. And, Ratcliffe, C., & McKernan, S.-M. (2010, June). Child poverty persistence: Facts and consequences (Perspectives on Low-Income Working Families Brief No. 14). Washington, DC: The Urban Institute. Retrieved September 2014, from www.urban.org/ publications/412126.html
- 4. Isaacs, J. B. (2008, February). Economic mobility of families across generations. In J. B. Isaacs, I. V. Sawhill, & R. Haskins, Getting ahead or losing ground: Economic mobility in America (pp. 15–26). Washington, DC: The Brookings Institution. Retrieved August 2014, from www.brookings.edu/ -/media/Research/Files/Reports/ 2008/2/economic%20mobility% 20sawhill/02\_economic\_ mobility\_sawhill.PDF. Also see the following: Ratcliffe, C., & McKernan, S.-M. (2010, June). And, Isaacs, J. B. (2008, February). Economic mobility of black and white families. In J. B. Isaacs, I. V. Sawhill, & R. Haskins, Getting ahead or losing ground: Economic mobility in America (pp. 71-80). Washington, DC: The Brookings Institution. Retrieved August 2014, from www.brookings.edu/ -/media/Research/Files/Reports/ 2008/2/economic%20mobility% 20sawhill/02\_economic\_mobility\_ sawhill.PDF. And, The Annie E. Casey Foundation. (2011, October). Overstressed kids: Examining the impact of economic insecurity on children and families. Baltimore, MD: Author.

- 5. For more on two-generation programs and their history, see Chase-Lansdale, P. L., & Brooks-Gunn, J. (2014, Spring). Two-generation programs in the twenty-first century. In Helping Parents, Helping Children: Two-Generation Mechanisms, 24(1), 13-39. Princeton, NJ: The Future of Children. See also, Mosle, A., & Patel, N. (2012, January). Two generations, one future: Moving parents and children beyond poverty together. Washington, DC: The Aspen Institute. Retrieved September 2014, from ascend. aspeninstitute.org/resources/ two-generations-one-future. And, for examples of two-generation programs throughout the country, see Promising Programs, The Aspen Institute's Ascend database of emerging and established programs: ascend.aspeninstitute. org/programs
- 6. Carnevale, A. P., Smith, N., & Strohl, J. (2010, June). Help wanted: Projections of jobs and education requirements through 2018. Washington, DC: Georgetown University, Georgetown Public Policy Institute, Center on Education and the Workforce. Retrieved September 2014, from cew. georgetown.edu/jobs2018/
- 7. The Annie E. Casey Foundation. (2011). 2011 KIDS COUNT data book: State profiles of child wellbeing. Baltimore, MD: Author.
- 8. Population Reference Bureau's analysis of the 2012 American Community Survey data from the U.S. Census Bureau.
- 9. Heinrich, C. J. (2014, Spring). Parents' employment and children's well-being. Helping Parents, Helping Children: Two-Generation Mechanisms, 24(1), 121–146. Princeton, NJ: The Future of Children.
- 10. Child Trends' analysis of data from the 2011/2012 National Survey of Children's Health.
- 11. Gault, B., Reichlin, L., & Román, S. (2014, February). College affordability for low-income adults: Improving returns on investment for families and society. Washington, DC: Institute for Women's Policy Research. Retrieved August 2014, from www.luminafoundation. org/publications/ideas\_summit/ College\_Affordability\_for\_Low-Income\_Adults.pdf
- 12. For more on what constitutes high-quality early education, see the following: Adams, G., Tout, K., & Zaslow, M. (2007, May). Early care and education for children in low-income families: Patterns of use, quality, and potential policy implications (Assessing the New

- Federalism, Paper No. 4, p. 14). Washington, DC: The Urban Institute. Retrieved August 2014, from www.urban.org/publications/ 411482.html. In addition, the National Institute of Child Health and Human Development (NICHD) study measuring the quality of child care and its effect on child outcomes spells out its assessment tools. See National Institute of Child Health and Human Development (2006, January). The NICHD study of early child care and youth development: Findings for children up to age 4½ years (NIH Publication No. 05-4318). Washington, DC: U.S. Department of Health and Human Services. Retrieved September 2014, from www.nichd.nih.gov/publications/ pubs/documents/seccyd\_06.pdf
- 13. The Annie E. Casey Foundation. (2006). Family, friend, and neighbor care: Strengthening a critical resource to help young children succeed. 2006 KIDS COUNT Data Book: State profiles of child well-being (Essay, pp. 4–23). Baltimore, MD: Author. Retrieved August 2014, from www.aecf.org/resources/2006-kids-count-essay/
- 14. Child Trends' analysis of data from the 2011/2012 National Survey of Children's Health.
- 15. The Annie E. Casey Foundation. (2013). *Early warning confirmed: A research update on third-grade reading.* Baltimore, MD: Author.
- 16. The Annie E. Casey Foundation. (2013). The first eight years: Giving kids a foundation for lifetime success (KIDS COUNT Policy Report). Baltimore, MD: Author.
- 17. Population Reference Bureau's analysis of the 2012 American Community Survey data from the U.S. Census Bureau.
- 18. Duncan, G. J., Magnuson, K., & Votruba-Drzal, E. (2014, Spring). Boosting family income to promote child development. Helping Parents, Helping Children: Two-Generation Mechanisms, 24(1), 99–120. Princeton, NJ: The Future of Children. And, Turner, M. A., & Rawlings, L. A. (2005, July). Overcoming concentrated poverty and isolation (Executive Summary). Retrieved August 2014, from www.urban.org/publications/311205.html
- 19. Turner, M. A., & Rawlings, L. A. (2005, July). And, The Annie E. Casey Foundation. (2011, October). Overstressed kids: Examining the impact of economic insecurity on children and families. Baltimore, MD: Author.

- 20. Thompson, R. A., & Haskins, R. (2014, Spring). Early stress gets under the skin: Promising initiatives to help children facing chronic adversity (Policy Brief). Princeton, NJ: The Future of Children. See also Duncan, G. J., & Magnuson, K. (2011, Winter). The long reach of childhood poverty. Pathways, 22-27. And, Center on the Developing Child at Harvard University (2009). Maternal depression can undermine the development of young children (Working Paper No. 8). Cambridge, MA: Author. Retrieved August 2014, from developingchild.harvard.edu/ resources/reports\_and\_working\_ papers/working\_papers/wp8/
- 21. Clark, C. M. (2005). Relations between social support and physical health. Rochester, NY: Rochester Institute of Technology. Retrieved September 2014, from www. personalityresearch.org/papers/clark. html. And, Fram, M. S. (2003, May). Managing to parent: Social support, social capital, and parenting practices among welfare-participating mothers with young children (IRP Discussion Paper No. 1263-03). Madison, WI: University of Wisconsin-Madison, Institute for Research on Poverty. Retrieved September 2014, from www.irp.wisc.edu/publications/dps/ pdfs/dp126303.pdf
- 22. Child Trends' analysis of data from the 2011/2012 National Survey of Children's Health.
- 23. Boots, S. W. (2010, April). Improving access to public benefits: Helping eligible individuals and families get the income supports they need. The Ford Foundation, Open Society Institute, and the Annie E. Casey Foundation. Retrieved August 2014, from www.aecf.org/resources/improving-access-to-public-benefits/
- 24. Miller, K., Gault, B., & Thorman, A. (2011, March). Improving child care access to promote postsecondary success among low-income parents (IWPR Report No. C378). Washington, DC: Institute for Women's Policy Research. Retrieved August 2014, from www.iwpr.org/publications/ pubs/improving-child-care-accessto-promote-postsecondary-successamong-low-income-parents. See also Nelson, B., Froehner, M., & Gault, B. (2013, March). College students with children are common and face many challenges in completing higher education (IWPR Report No. C404). Washington, DC: Institute for Women's Policy Research. Retrieved August 2014, from www.iwpr.org/publications/ pubs/college-students-with-childrenare-common-and-face-manychallenges-in-completing-highereducation-summary

- 25. de Cuba, S. E., Harker, L., Weiss, I., Scully, K., Chilton, M., & Coleman, S. (2013, December). Punishing hard work: The unintended consequences of cutting SNAP benefits. Boston, MA: Children's Health-Watch. Retrieved August 2014, from www.childrenshealthwatch.org/ wp-content/uploads/cliffeffect\_report\_dec2013.pdf
- 26. Thomas, D. (2012, October). The cliff effect: One step forward, two steps back: Policy design as a disincentive for economic mobility. Indianapolis, IN: Indiana Institute for Working Families, a program of The Indiana Community Action Association Inc. Retrieved from www.incap.org/documents/iiwf/2012/Cliff%20 Effect.pdf
- 27. Duncan, G. J., & Magnuson, K. (2011, Winter). The long reach of childhood poverty. Pathways, 22-27. For more information, see the following: Akee, R. K. Q., Copeland, W. E., Keeler, G., Angold, A., & Costello, E. J. (2010). Parents' incomes and children's outcomes: A quasi-experiment using transfer payments from casino profits. American Economic Journal: Applied Economics, 2(1), 86-115. doi:10.1257/ app.2.1.86. And, Fernald, L. C. H., Gertler, P. J., & Neufeld, L. M. (2008). Role of cash in conditional cash transfer programmes for child health, growth, and development: An analysis of Mexico's Opportunidades, The Lancet, 371, 828-837. In addition, see Strully, K., Rehkopf, D., & Xuan, Z. (2010, August). Effects of prenatal poverty on infant health: State Earned Income Tax Credits and birthweight. American Sociological Review, 75(4), 534-562. And, Duncan, G. J., Ziol-Guest, K. M., & Kalil, A. (2010, January/February). Early-childhood poverty and adult attainment, behavior, and health. Child Development, 81(1), 306-325.
- 28. Duncan, G. J., & Magnuson, K. (2011, Winter). For more information, see the following: Akee, R. K. Q., Copeland, W. E., Keeler, G., Angold, A., & Costello, E. J. (2010). And, Dahl, G. B., & Lochner, L. (2012, August). The impact of family income on child achievement: Evidence from the Earned Income Tax Credit, American Economic Review, 102(5), 1927-1956. And, Duncan, G. J., Morris, P. A., & Rodrigues, C. (2011, September). Does money really matter? Estimating impacts of family income on young children's achievement with data from randomassignment experiments. Developmental Psychology, 47(5), 1263–1279. And, Maynard, R. A., & Murnane, R. J. (1979). The effects of a negative income tax on school performance:

- Results of an experiment. *Journal of Human Resources*, 14, 463–476. And, Morris, P. A., & Gennetian, L. A. (2003, August). Identifying the effects of income on children's development using experimental data. *Journal of Marriage and Family*, 65(3), 716–729.
- 29. Duncan, G. J., & Magnuson, K. (2011, Winter).
- 30. The Annie E. Casey Foundation. (2011, October). Overstressed kids: Examining the impact of economic insecurity on children and families. Baltimore, MD: Author.
- 31. Duncan, G. J., & Magnuson, K. (2011, Winter). The long reach of childhood poverty. *Pathways*, 22–27.
- 32. The Annie E. Casey Foundation. (2013). The first eight years: Giving kids a foundation for lifetime success (KIDS COUNT Policy Report). Baltimore, MD: Author. And, Adams, G., Tout, K., & Zaslow, M. (2007, May). Early care and education for children in low-income families: Patterns of use, quality, and potential policy implications (Assessing the New Federalism, Paper No. 4, p. 14). Washington, DC: The Urban Institute. Retrieved August 2014, from www.urban.org/publications/411482.html
- 33. The Annie E. Casey Foundation. (2006). Family, friend, and neighbor care: Strengthening a critical resource to help young children succeed. 2006 KIDS COUNT Data Book: State profiles of child well-being (Essay, pp. 4–23). Baltimore, MD: Author. Retrieved August 2014, from www.aecf.org/resources/2006-kids-count-essay/
- 34. The Annie E. Casey Foundation. (2013). *The first eight years: Giving kids a foundation for lifetime success* (KIDS COUNT Policy Report). Baltimore, MD: Author.
- 35. Evans, G. W., & Kim, P. (2013). Childhood poverty, chronic stress, self-regulation, and coping. *Child Development Perspectives*, 7(1), 43–48. doi:10.1111/cdep.12013
- 36. The Annie E. Casey Foundation. (2011, October). Overstressed kids: Examining the impact of economic insecurity on children and families. Baltimore, MD: Author.
- 37. Thompson, R. A., & Haskins, R. (2014, Spring). Early stress gets under the skin: Promising initiatives to help children facing chronic adversity (Policy Brief). Princeton, NJ: The Future of Children.

- 38. Bandy, T., Andrews, K. M., & Anderson Moore, K. (2012, February). Disadvantaged families and child outcomes: The importance of emotional support for mothers (Research-to-Results Brief, Publication No. 2012-05). Washington, DC: Child Trends. Retrieved September 2014, from www.childtrends.org/ wp-content/uploads/2012/02/ Child\_Trends-2012\_03\_21\_RB\_ MaternalSupport.pdf. See also, Gay, K. D. (2005, September/October). The Circle of Parents® program: Increasing social support for parents and caregivers. North Carolina Medical Journal, 66(5), 386-388. And, The Annie E. Casey Foundation. (2013). The first eight years: Giving kids a foundation for lifetime success (KIDS COUNT Policy Report). Baltimore, MD: Author.
- 39. For more examples of homevisiting programs, including proven models, visit the U.S. Department of Health and Human Services' Home Visiting Evidence of Effectiveness website: homvee.acf.hhs.gov/ programs.aspx
- 40. For more information on Virginia's Comprehensive Health Investment Project, see www. chipofvirginia.org/outcomes.asp
- 41. The Annie E. Casey Foundation. (2014). Race for results: Building a path to opportunity for all children (KIDS COUNT Policy Report). Baltimore, MD: Author.
- 42. Center for Law and Social Policy, Retail Action Project, & Women Employed. (2014). Tackling unstable and unpredictable work schedules (Policy Brief on Guaranteed Minimum Hours and Reporting Pay Policies). Retrieved September 2014, from www.clasp.org/resources-and-publications/publication-1/Tackling-Unstable-and-Unpredictable-Work-Schedules-3-7-2014-FINAL-1.pdf
- 43. Lombardi, J., Mosle, A., Patel, N., Schumacher, R., & Stedron, J. (2014, January). Gateways to two generations: The potential for early childhood programs and partnerships to support children and parents together. Retrieved from ascend.aspeninstitute.org/resources/gateways-to-two-generations
- 44. The Annie E. Casey Foundation. KIDS COUNT Data Center. Children ages 0 to 8 below 200 percent of poverty: 2005 and 2012 (Table). Retrieved from datacenter. kidscount.org/data/tables/7867-children-ages-0-to-8-below-200-percent-poverty?loc=1&loct=1# detailed/1/any/false/868,16/1232/15173,15174

#### **ACKNOWLEDGMENTS**

This KIDS COUNT policy report could not be produced and distributed without the help of numerous people. The report was written by Arin Gencer with assistance from Shelley Waters Boots, an independent consultant. Casey staff who contributed to this publication include Laura Speer, Kate Shatzkin, Florencia Gutierrez, Patrice Cromwell, Bob Giloth, Sue Lin Chong, Lisa Hamilton, Norris West and John Hodgins. David Murphey and Paula Mae Cooper of Child Trends and Jean D Amico and Rachel Cortez of the Population Reference Bureau provided data analysis.

The staff at KINETIK provided design and production services, and Edelman helped to promote the report. Proofreading and copyediting were provided by Jayson Hait of eye4detail and independent consultant Kristin Coffey.

Permission to copy, disseminate or otherwise use information from this report is granted as long as appropriate acknowledgment is given.

Designed by KINETIK

Photography © Jennifer Bishop, Jason Miczek and Cynthia Sambro Rier

Printed and bound in the United States of America on recycled paper using soy based inks.

KIDS COUNT® is a registered trademark of the Annie E. Casey Foundation.

© 2014 The Annie E. Casey Foundation



