



PATHWAYS TO WORK Evidence Clearinghouse

Distilling Research to Inform Policy and Practice

TANF Directors' Meeting: September 18, 2019

Kim Clum, *Moderator*, Office of Planning, Research, and Evaluation (ACF)

Diana McCallum, Presenter, Mathematica

Panelists:

Elizabeth Carver, Utah Department of Workforce Services Ella Gifford-Hawkins, Larimer County Works Program Natasha Nicolai, California Department of Social Services Laura Zeilinger, DC Department of Human Services

Panelists





_____이 거입



Agenda

- Live Polling
- Project Background
- Questions
- Discussion









Please provide feedback through our polls at Poll Everywhere

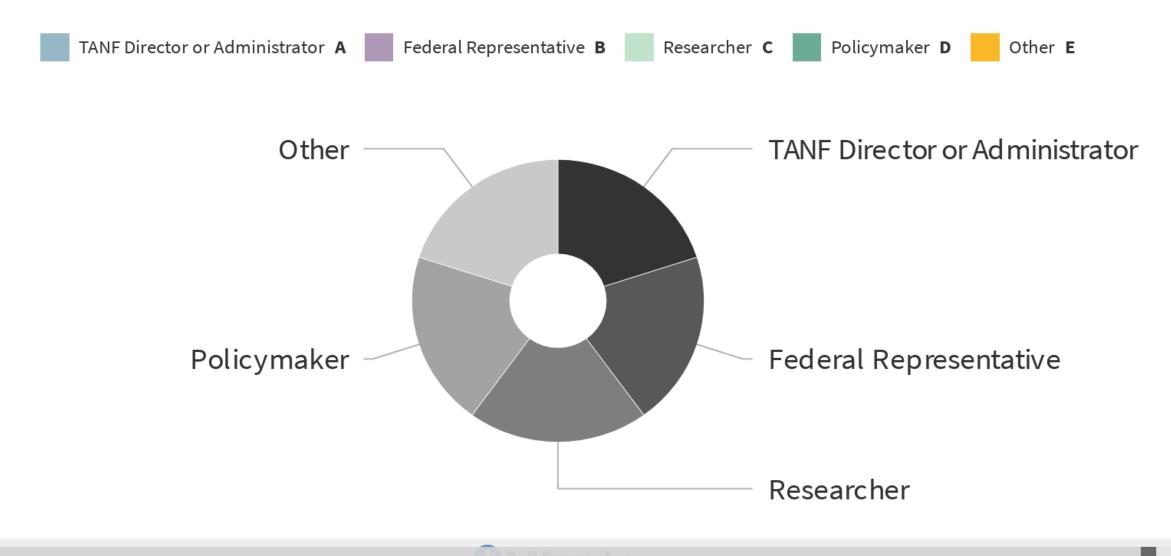
- Visit https://pollev.com/smartpebble379
- Text SMARTPEBBLE379 to 22333







Who is in the audience today?





Introduction to the Pathways to Work Evidence Clearinghouse



Consolidated Appropriations Act of 2017

The Consolidated Appropriations Act of 2017, Pub. L. 115-31, directs HHS to create a database of projects (interventions) that have used a proven or promising approach to move welfare recipients into work.

- The interventions must be categorized by evidence of effectiveness (that is, proven, promising, ineffective...)
- HHS must establish criteria for those different categories
- The database should be used to create a public Clearinghouse.

OPRE is launching the Pathways to Work Clearinghouse to fulfill this directive.







Goals of the Pathways to Work Clearinghouse

U U \mathbf{O}

A transparent, systematic, and comprehensive review of the evaluation literature on employmentfocused interventions for low-income individuals

The interventions according to prespecified criteria to determine if they are proven, promising, σ developmental, ineffective, or mixed

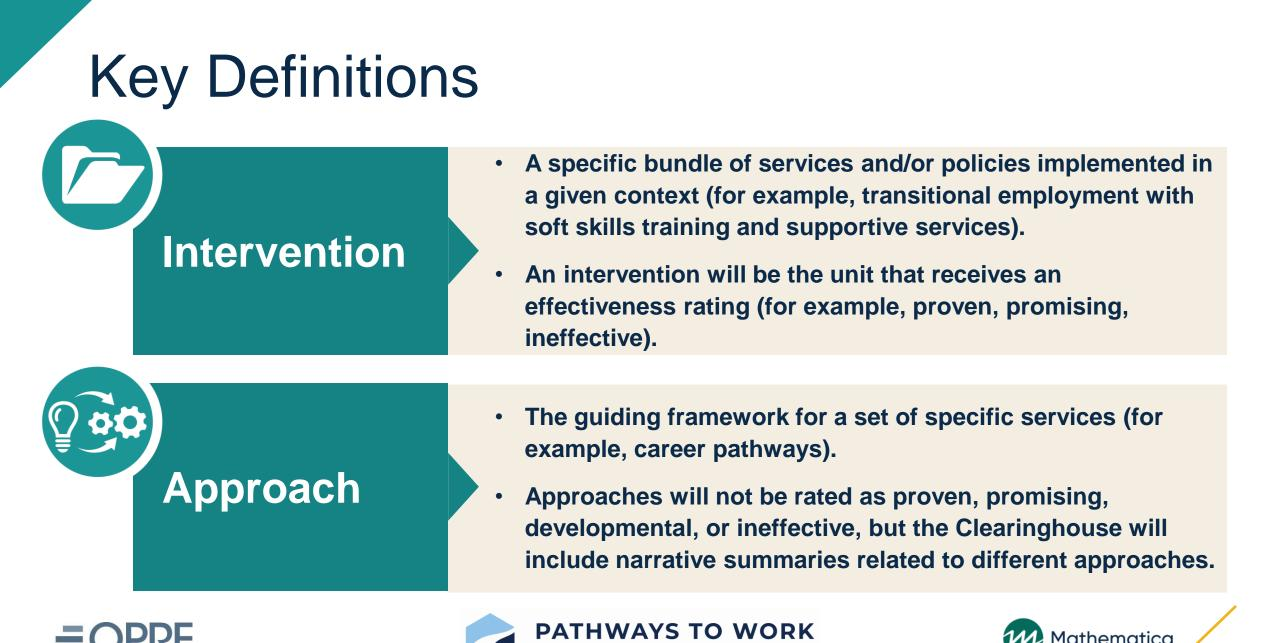
A high-quality, user-friendly website that presents the review's findings and provides additional materials to make it easy for users to find what they need (including syntheses and videos)

The website and ensure key stakeholders (including program administrators, implementers, policymakers, and researchers) are aware of the website and its usefulness









nce Clearinahouse









Key Definitions (cont.)

Outcomes of interest

- Employment (short and long-term)
- Earnings (short and long-term)
- Public benefit receipt (short and long-term); and
- Educational attainment

Effectiveness

Ratings characterize individual

interventions; these ratings will include:

- Evidence-based (Proven)
- Promising
- Ineffective
- Mixed
- More research needed
- Developmental*









Questions?





Discussion



What are the central questions that TANF administrators might have?

What projects impact employment outcomes?

What projects impact public benefit receipt?

What projects have been tested with populations like mine?

What projects have long-term impacts?

Intervention Details

Intervention	Intervention A	Intervention B	Intervention C
Populations targeted	General low-income population, Parents, Single parents	General low-income population, Parents, Welfare population	Parents
Services provided	Training, Soft skills training, Sanctions, Job search assistance, Education	Case management, Education, Occupational or sectoral training, Soft skills training, Training, Word readiness activities	Work experience, Unpaid work experience, Training, Supportive services, Sanctions, Case management, Health services, Education
Setting	Mixed	Mixed	Mixed
Approach	Wrap-around services	Basic Education	Employment retention

Outcomes

The effect size is a standardized measure of the impact of a project on outcomes in domain, representing the average change in outcomes, in terms of standard deviations, that can be expected for participants in receiving a project. For example, if a domain has an effect size of 0.10, and an outcomes within that domain has a standard deviation of 1000 dollars, we would expect the project to increase the outcome by 0.10*1000=100 dollars. Because the effect sizes are measured in standard deviation units, they may be compared across projects and domains.

Intervention	Intervention A	Intervention B	Intervention C
Short term earnings	0.20	•0.03	0.06
Long term earnings	0.13	-0.04	0.18
Short term employment	0.12	-0.01	0.12

What are other important ways that users might want to compare programs?

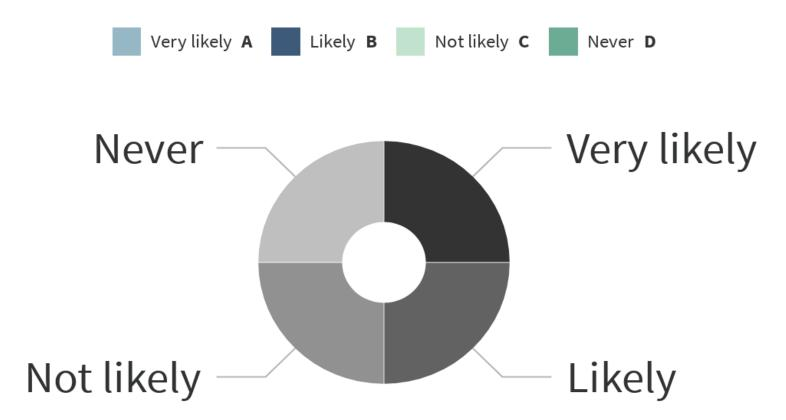
Start the presentation to see live content. Still no live content? Install the app or get help at PollEv.com/app

What are the key topics of interest for synthesis briefs?

- 1

How would you like to get information about the Pathways Clearinghouse?

How likely are you to access the Pathways Clearinghouse on a phone or tablet?



For more information

Diana McCallum

DMcCallum@mathematica-mpr.com

Kim Clum

Kimberly.Clum@acf.hhs.gov

Pathways to Work Evidence Clearinghouse

PathwaysClearinghouse@mathematica-mpr.com





